### 2024 MID-ATLANTIC CONFERENCE 12th ANNUAL CURRENT CONCEPTS IN VASCULAR THERAPIES

Hilton Virginia Beach Oceanfront Virginia Beach, Virginia







April 19, 2024

Open Versus Endovascular Therapy for PAD: An Ongoing Debate

## Justin Milligan MD FACS Sentara Vascular Specialists

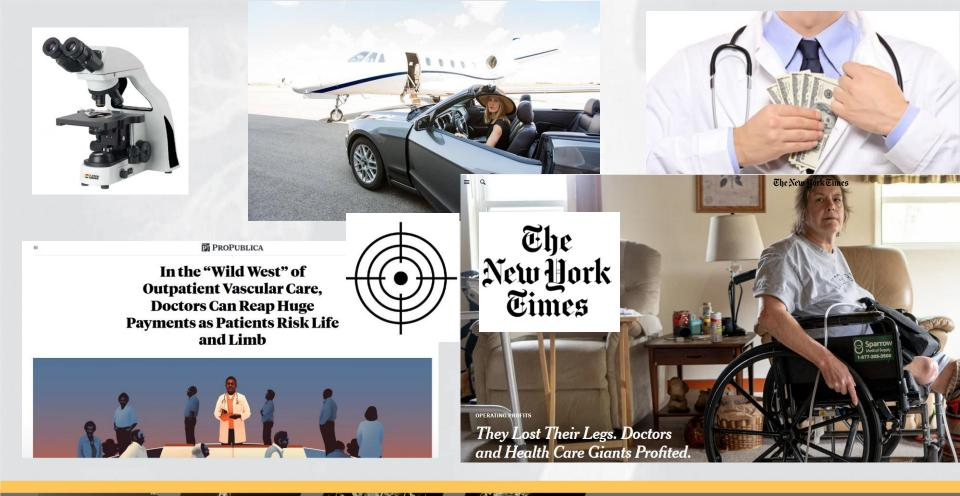


# Disclosures

## • None

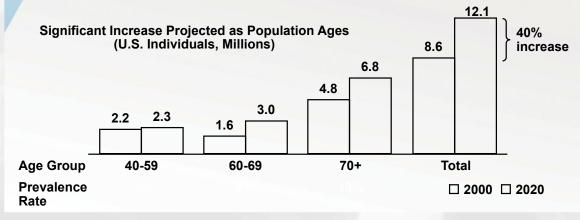




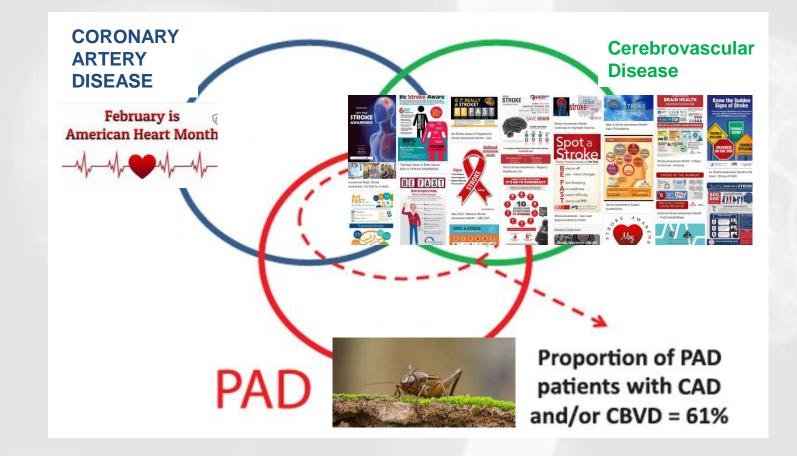




## Why is PAD a serious healthcare issue?

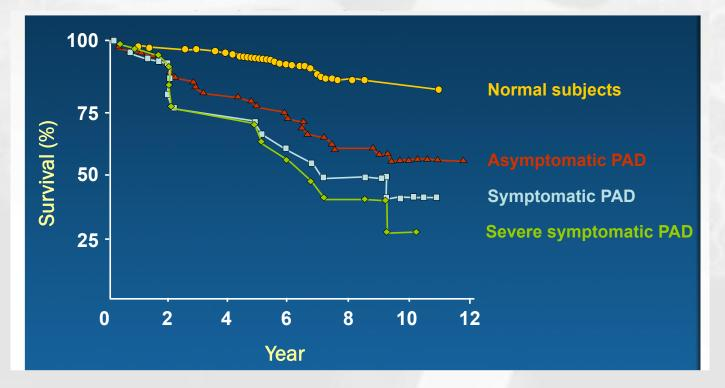


- Longer lifespans/Rising incidence of diabetes
- Early detection and intervention can help prevent disease progression, leg ischemia and ultimately amputation along with reducing overall cardiovascular risk of Stroke/MI



6 O zurnedtronic Inc. Content is control thand proprietary JC2013 352

### **Long-Term Survival in Patients With PAD**



Criqui MH et al. N Engl J Med. 1992;326:381-386. Copyright © 1992 Massachusetts Medical Society. All rights reserved.

## **Common Symptoms**

### Asymptomatic

### **Classic claudication**

"Atypical" leg pain

### **Critical limb ischemia**

### Acute limb ischemia

- Nearly everyone who has PAD suffers from an inability to walk as fast, or as far, as they could before PAD.
- Lower extremity symptoms confined to the muscles with a reproducible onset with exercise and relief with rest.
- Lower extremity discomfort during exertion but does not always resolve with rest, limiting exercises at similar distances
- Ischemic rest pain, nonhealing wound, or gangrene.
  - 3Ps→Pain, Pulselessness, Pallor, Paresthesias, Paralysis. Poikilothermia

### **GOALS OF TREATMENT**

CLTI vs. PAD



## Limb salvage

• <u>PAD</u>



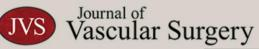
- CV risk reduction
- Symptom management
- Preserve functional status
- Improve QOL

# **Chronic Limb Threatening Ischemia**

- Rest pain
- Ulceration
- Gangrene

Global vascular guidelines on the management of chronic limb-threatening ischemia

Michael S. Conte, MD A ≅ • Andrew W. Bradbury, MD • Philippe Kolh, MD • ... Kalkunte R. Suresh, MD • M. Hassan Murad, MD, MPH • the GVG Writing Group \* • Show all authors • Show footnotes



VOLUME 69, ISSUE 6,

- 200 million PAD patients worldwide
  - 11% (22 million) w/ CLTI



## **5 Year Mortality Rates**

Pancreatic	92%
≻ Lung	81%
> Ovarian Ca	53%
> Myeloma	49%
> Leukemia	39%
Colorectal Ca	36%
➢ Renal	26%
Breast Ca	10.3%
Prostate	1.2%

 CLTI 54% → 5 year mortality

Major amputation
 79% → 5 year
 mortality






## My Algorithm For CLTI

Get to know each patient






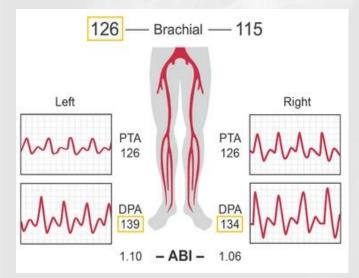
# My Algorithm For CLTI

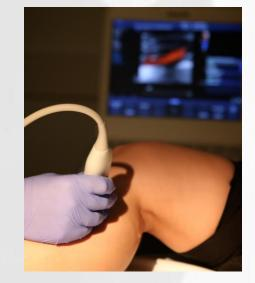


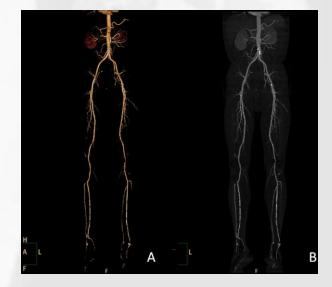




## **Key Non-Invasive Vascular Testing**





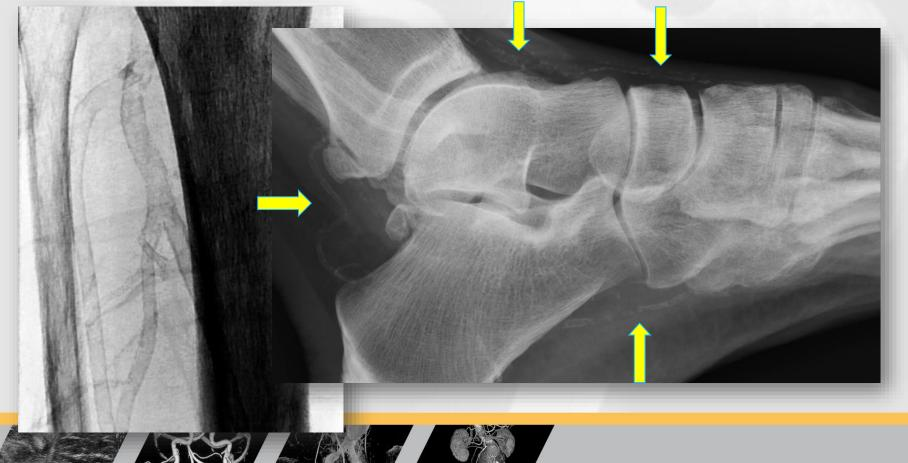


**CT ANGIOGRAPHY** 

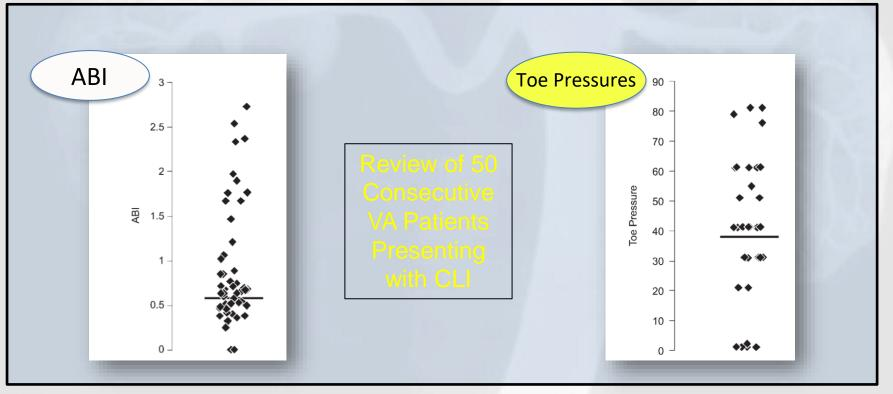
DOPPLER/ABI

**DUPLEX US** 

## Medial Calcification Can Falsely Elevate ABI



## Toe Pressures Can Be Inaccurate in CLTI

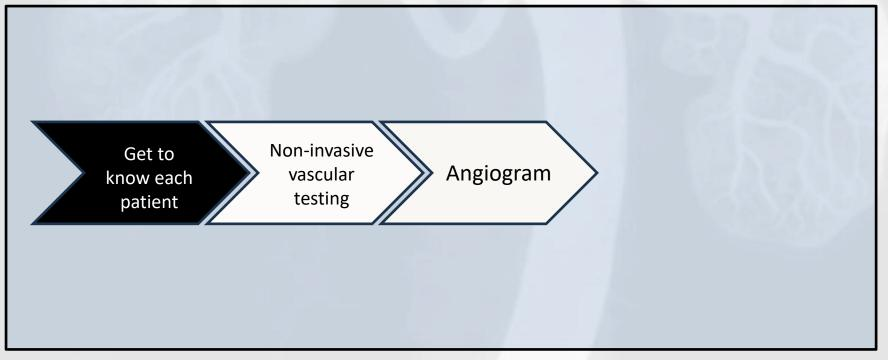


Shah AP et al. Cath Cardiovasc Interv 74:11-19; 2009

## Each of These Patients Has a **NORMAL** ABI...



# My Algorithm For CLTI





#### **ORIGINAL ARTICLE**

#### Impact of Intensity of Vascular Care Preceding Major Amputation Among Patients With Chronic Limb-Threatening Ischemia

Eric A. Secemsky<sup>©</sup>, MD, MSc; Lee Kirksey<sup>©</sup>, MD, MBA; Elina Quiroga<sup>©</sup>, MD, MPH; Claire M. King<sup>©</sup>, PharmD, MSPS; Melissa Martinson<sup>©</sup>, PhD, MS; James T. Hasegawa<sup>©</sup>, MPH, MBA; Nick EJ. West<sup>©</sup>, MA, MD; Rishi K. Wadhera<sup>®</sup>, MD, MPP, MPhil

BACKGROUND: Lower-limb amputation rates in patients with chronic limb-threatening ischemia vary across the United States, with marked disparities in amputation rates by gender, race, and income status. We evaluated the association of patient, hospital, and geographic characteristics with the intensity of vascular care received the year before a major lower-limb amputation and how intensity of care associates with outcomes after amputation.

METHODS: Using Medicare claims data (2016–2019), beneficiaries diagnosed with chronic limb-threatening ischemia who underwent a major lower-limb amputation were identified. We examined patient, hospital, and geographic characteristics associated with the intensity of vascular care received the year before amputation. Secondary objectives evaluated all-cause mortality and adverse events following amputation.

**RESULTS:** Of 33 036 total Medicare beneficiaries undergoing major amputation, 7885 (23.9%) were due to chronic limbthreatening ischemia; of these, 4988 (63.3%) received low-intensity and 2897 (36.7%) received high-intensity vascular care. Mean age, 76.6 years; women, 38.9%; Black adults, 24.5%; and of low income, 35.2%. After multivariable adjustment, those of low income (odds ratio, 0.65 [95% CI, 0.58–0.72]; P<0.001), and to a lesser extent, men (odds ratio, 0.89 [95% CI, 0.81–0.98]; P=0.019), and those who received care at a safety-net hospital (odds ratio, 0.87 [95% CI, 0.78–0.97]; P=0.012) were most likely to receive low intensity of care before amputation. High-intensity care was associated with a lower risk of all-cause mortality 2 years following amputation (hazard ratio, 0.79 [95% CI, 0.74–0.85]; P<0.001).

CONCLISIONS: Patients who were of low-income status, and to a lesser extent, men, or those cared for at safety-net hospitals were most likely to receive low-intensity vascular care. Low-intensity care was associated with worse long-term event-free survival. These data emphasize the continued disparities that exist in contemporary vascular practice.

GRAPHIC ABSTRACT: A graphic abstract is available for this article.

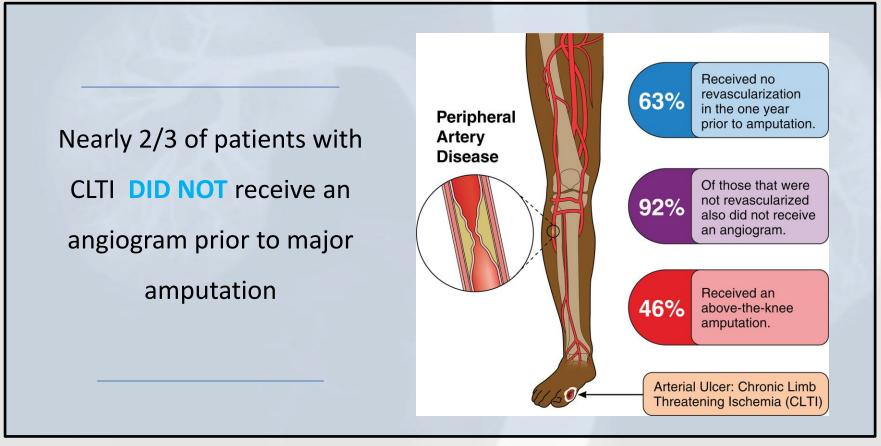
Key Words: chronic limb-threatening ischemia = ethnicity = peripheral artery disease

- 2016-2019 survey of all Medicare pts undergoing major amputation
- 33,036 total amputations
- 7885 pts with CLTI studied
- Pts divided into 2 groups
  - Low-intensity care (no angiogram)
  - High-intensity care (angiogram ± revascularization)

#### Secemsky, EA et al. Circ Interventions 2024;17:e01279



#### 



Secemsky, EA et al. Circ Interventions 2024;17:e01279



# Why Don't We Do More Angiograms?

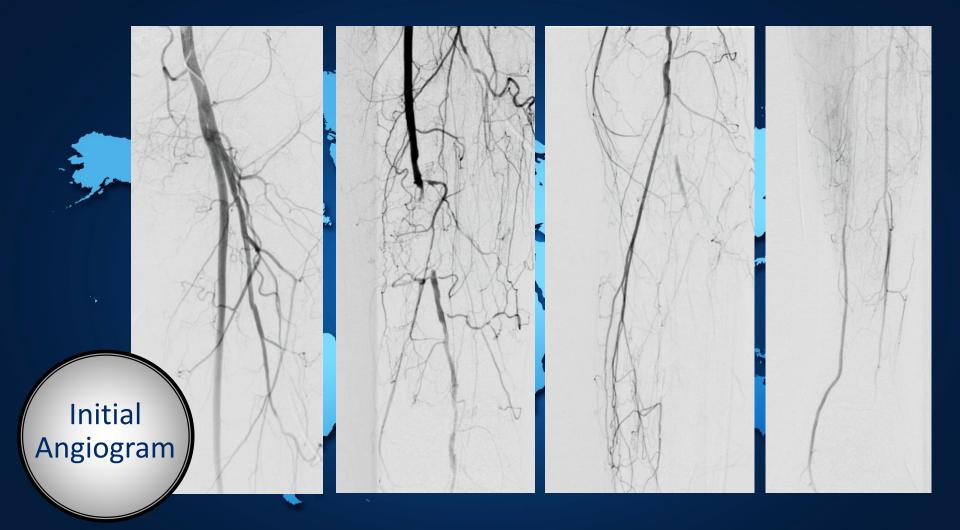
"The ABI is >0.7"

### "The wound is small. Let's give it more time"

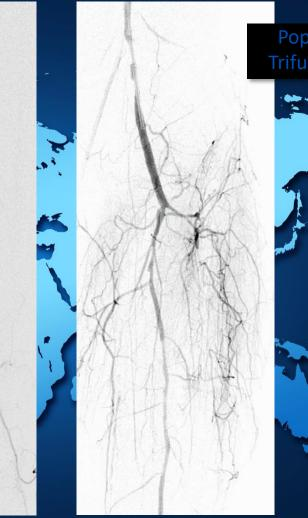
"I'll do an angiogram if the amputation doesn't heal"

*"His doppler signals are good"* 



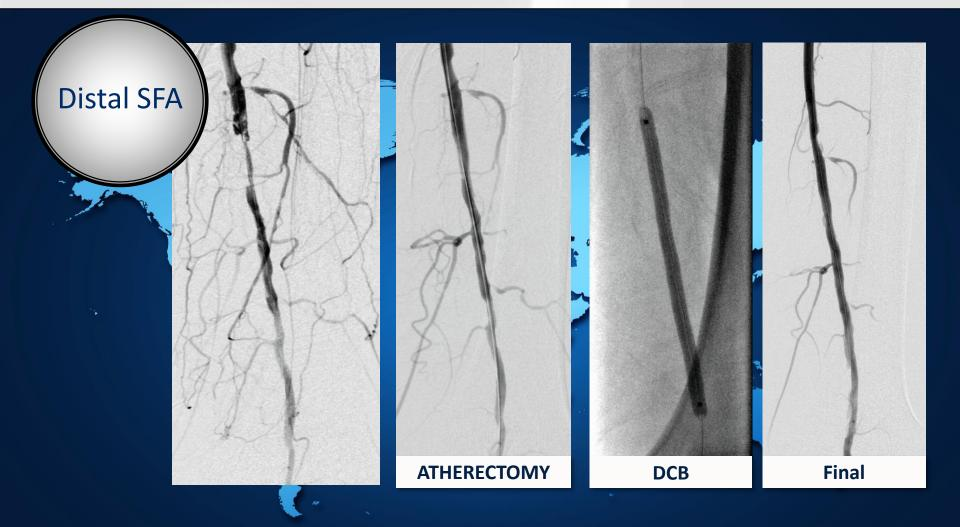


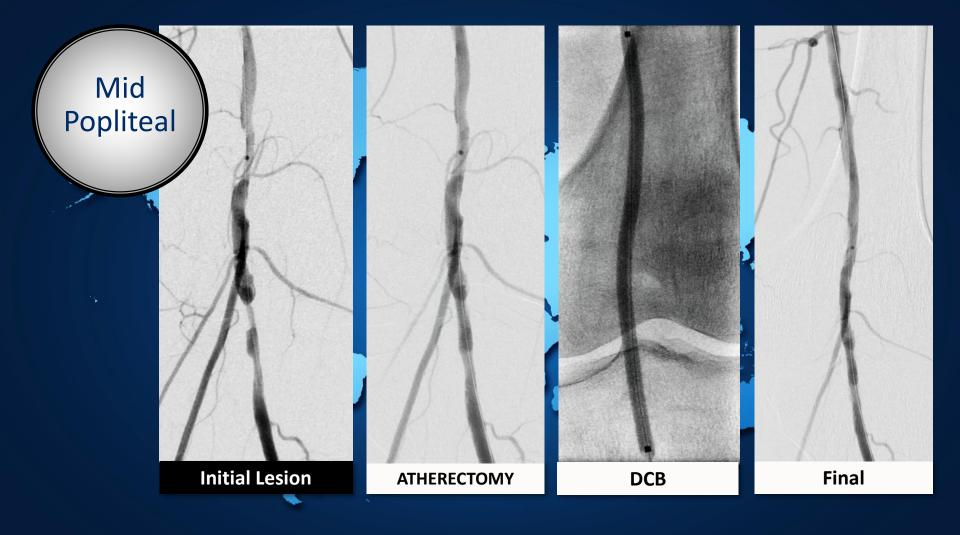




#### Popliteal, Trifurcation

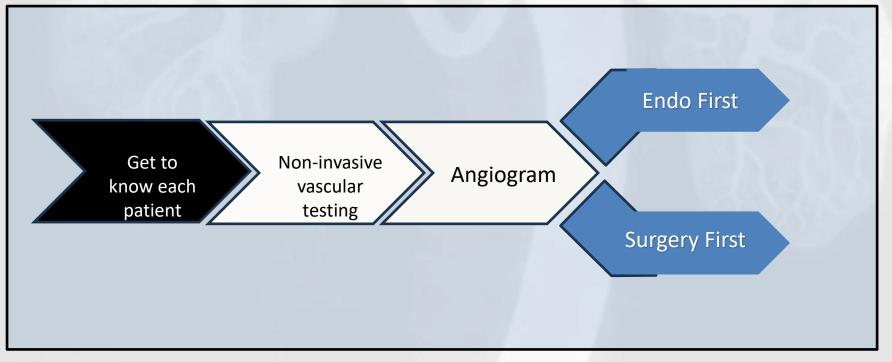








# My Algorithm For CLTI







# REASONS WHY I CHOOSE ENDO FIRST

# LESS MORBITY & MORTALITY THAN OPEN SURGERY

#### Results of PREVENT III: A multicenter, randomized trial of edifoligide for the prevention of vein graft failure in lower extremity bypass surgery

Michael S. Conte, MD,<sup>4</sup> Dennis F. Bandyk, MD,<sup>b</sup> Alexander W. Clowes, MD,<sup>2</sup> Gregory L. Moneta, MD,<sup>4</sup> Lynn Seely, MD,<sup>7</sup> Todd J. Lorenz, MD,<sup>2</sup> Hamid Namini, PhD,<sup>7</sup> Allen D. Hamdan, MD,<sup>4</sup> Sean P. Roddy, MD,<sup>6</sup> Michael Belkin, MD,<sup>5</sup> Scott A. Berceli, MD,<sup>1</sup> Richard J. DeMasi, MD,<sup>1</sup> Russell H. Samson, MD,<sup>1</sup> and Scott S. Berman, MD,<sup>4</sup> for the PREVENT III Investigators, Boton, Mass; Tampa, Gainewille, and Samsana, Fla; Seattle, Wadr, Porland, Ore; South San Francisce, Calif; Albany, NT; Norfolk, Va; and Tucson, Ariz

Objective: The PREVENT III study was a prospective, randomized, double-blinded, multicenter phase III trial of a novel molecular therapy (edifoligide; E2F decoy) for the prevention of vein graft failure in patients undergoing infrainguinal reascularization for critical limb ischemia (CLI).

Methods From November 2001 through October 2003, 1404 patients with CLI were randomized to a single intraoperative ex vito vite graft treatment with edifoligide or placebo. After surgery, patients underwent graft wureillance by duplex ultrasonography and were followed up for index graft and limb end points to 1 year. A blinded Clinical Events Classification committee reviewed all index graft end points. The primary study end point was the time to nontechnical index graft reintervention or major amputation due to index graft failure. Secondary end points included all-cause graft failure, clinically significant graft stensols (>70%) sy angiography or severe stensois by ultrasonography, amputator), reintervention free survival, and nontechnical primary graft patency. Event rates were based on Kaplan-Meier estimates. Time-to-event end points were compared by using the log-rank text.

Readth Demographics, comorbidities, and procedural details reflected a population with CLI and diffuse atheres/dervsite. Tissue loss was the presenting symptom in 75% or patients. High-risk conduits were used in 24% of cases, including an alternative vein in 20% (15% spliced vein and 5% non-great suphenous vein) and 6% less than 3 mm in diameter; 14% the cases were reoperative (bayas grints. Most (65%) grints were placed to infrapopilite largets. Perioperative (30-4ay) mortality occurred in 2.7% of patients. Major morbidity included myocardial infrarction in 4.5% and early graft occulsation in 5.2% of patients. Ex vivo retainment with edifoligible was well tolerated. There was no significant difference between the treatment groups in the primary or secondary trial end points, primary graft patency (staff patient). Subject 26% editod (staff patient), and a split second (staff patient), and the subject patient of second (staff patient), and the subject patient of second staff patients (staff patient), and the subject patient of the subject patient of second staff patients (staff patient), and the subject patient of the subject patient of second staff patients (staff patient), and the subject patient of second staff patients (staff patient), and the subject patient of second staff patients (staff patient), and the subject patient of second staff patients (staff patient), and the subject patient of second staff patients (staff patient), and the subject patient of second staff patients (staff patient), and the subject patient of second staff patients (staff patient), staff patients (staff patient), and the subject patient of second staff patients (staff patient), and the subject patient of second staff patients (staff patient), and the subject patient of second staff patients (staff patient), staff patients (staff patient), staff patient (staff patient), staff patient

- 1404 CLI patients treated with vein bypass at 83 N American sites (2001-2003)
- Tissue loss present in 75% of patients
- Multiple 30-day and 1-year endpoints



# LESS MORBITY & MORTALITY THAN OPEN SURGERY

## **BASIL (2005)**

- MORTALITY—5.5%
- MI—7%
- STROKE—1.5%

WND CMPLX—22%

### **30-DAY MORBIDITY & MORTALITY**

Myocardial infarction	4.7%
Cardiac or resp arrest	1.5%
Pneumonia	1.6%
Major wound comp	4.8%
Graft occlusion	5.2%
Major amputation	1.8%
Stroke / TIA	1.4%
Death	2.7%



# LESS MORBITY & MORTALITY THAN OPEN SURGERY

#### Results of PREVENT III: A multicenter, randomized trial of edifoligide for the prevention of vein graft failure in lower extremity bypass surgery

Michael S. Conte, MD,\* Dennis F. Bandyk, MD,\* Alexander W. Clowes, MD,\* Gregory L. Moneta, MD,\* Lynn Seely, MD,\* Todd J. Lorenz, MD,\* Hanid Natini, PhD,\* Allen D. Hamdan, MD,\* Sean P. Roddy, MD,\* Michael Belkin, MD,\* scott A. Berceli, MD,\* Richard J. DeMasi, MD,\* Russell H. Samson, MD,<sup>4</sup> and Scott S. Berman, MD,\* for the PREVENT III Investigators, Boston, Mass; Tampa, Gainewille, and Samson, Fla; Seattle, Wash; Portland, Ore; Sonth San Francisco, Calif; Albany, NT; Norfolk, Va; and Tusom, Ariz

Objective: The PREVENT III study was a prospective, randomized, double-blinded, multicenter phase III trial of a novel molecular therapy (edifoligide; E2F decoy) for the prevention of vein graft failure in patients undergoing infrainguinal reascularization for critical limb is chemia (CLJ).

Method: From November 2001 through October 2003, 14/04 patients with CLI were randomized to a single intrazone after ex vito vito ingraft treatment with edifoligited or placebo. After surgery, patients underwent graft surveillance by duplex ultrazonography and were followed up for index graft and limb end points to 1 year. A blinded Clinical Events Classification committee reviewed all index graft end points. The primary study end point was the time to nontechnical index graft reintervention or major amputation due to index graft failure. Secondary end points included all-cause graft failure, clinically significant graft stenosis (>70%) by anglography or severe stenosis by ultrasonography, amputaton/ reintervention free survival, and nontechnical primary graft patency. Event rates were based on Kaplan-Meier estimates. Time to-event end points were compared by using the log-rank text.

Rendtz Demographics, comorbidities, and procedural details reflected a population with CLI and diffius atherosclerosis. Tissue loss was the presenting symptom in 75% of patients. High-risk conduits were used in 24% of cases, including an alternative vein in 20% (15% spliced vein and 5% non-great suphenous vein) and 6% less than 3 mm in diameter; 14% of the cases were reoperative bypass grints. Most (65%) grafts were placed to infrapopilite largets. Perioperative (30-day) mortality occurred in 2.7% of patients. Major morbidity included myocardial infrarction in 4.7% and early graft occlusion in 5.2% of patients. Ex vivo retainment with edifoligible was well tolerated. There was no significant infrarce between the treatment groups in the primary or secondary trial end points, primary graft patency (sufficient rates were 83% edifoligible and 78% placebs; *P* = .016) within 1 year. The reduction in secondary patency events was nanifest within 30 days of surgery (the relative risk for a 30 day event for edifording years) patency was 84%, that for primary patency was 61%, that for grindras attemporterity, that for secondary patency areas 84%, that for primary patency was 61%, that for grindras attemporterity, that for secondary patency was 84%, that for primary patency was 61%, that for grindras missing banetory was 77%, that for secondary patency was 84%, that for primary patency was 61%, that for grindras missing data attemporterity event for edifoligible did not competitive years attemptive in graft with edifoligible did not confer protection from reintervention for graft failure. (CI Va Surg 2006/437-42-151).

### 1-YEAR MAJOR ADVERSE LIMB EVENTS + MORTALITY

Graft replacement, thrombectomy, or thrombolysis

12%

Major amputation

8.8%

16%

#### Mortality



# **MORE** TREATMENT OPTIONS

### **ENDOVASCULAR**

- Treat more than one tibial vessel
- Create pedal outflow if necessary
- Variety of arterial accesses

### **BYPASS SURGERY**

- Must choose one target outflow vessel
- Poor pedal outflow may compromise bypass
- Surgical incisions dictated by location of patent vessels



- FEMORAL ACCESS
- PEDAL ACCESS
- MULTIPLE VESSELS TREATED





- FEMORAL ACCESS
- MULTIPLE VESSELS
  TREATED
- RESTORATION OF OPTIMAL PEDAL PERFUSION FOR HEALING

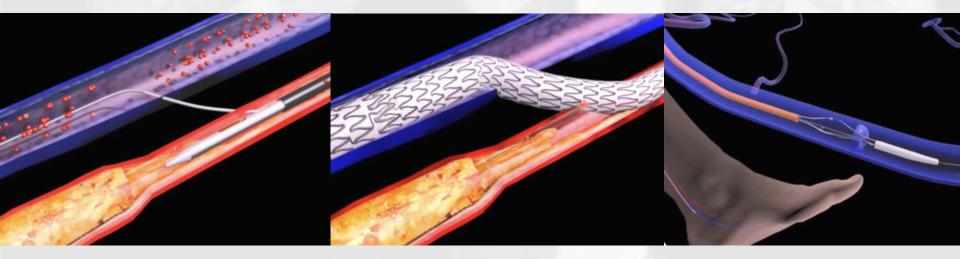


## **Deep Venous Arterialization**



### For when there is <u>NO REVASCULARIZATION</u> <u>OPTION</u>

# **Deep Venous Arterialization**





## **Deep Venous Arterialization**





## **Deep Venous Arterialization**







**Initial** Angiogram

**1** Month Later

**3** Months Later





### **Open TMA**

### 2 Months Later

**4 Months Later** 



# **PATIENTS** PREFER IT



# When do I BYPASS?





# When do I **BYPASS?**

1) Heavily calcified, long SFA CTOs

2) Long CTOs from CFA to tibials

3) For repeated endo failures



## Landmark Trials

#### The NEW ENGLAND JOUENAL of MEDICINE

#### Surgery or Endovascular Therapy for Chronic Limb-Threatening Ischemia

A. Farber, M.T. Menard, M.S. Conte, J.A. Kaufman, R.J. Powell, N.K. Choudhry, T.H. Hamza, S.F. Assmann, \* M.A. Creager, M.J. Czirały, M.D. Dake, M.R. Jaff, D. Reid, F.S. Siami, G. Sopko, C.J. White, M. van Over, M.B. Strong. M.F. Villarreal, M. McKean, E. Azene, A. Azarbal, A. Barleben, D.K. Chew, L.C. Clavijo, Y. Douville, L. Findeiss, N. Garg, W. Gasper, K.A. Giles, P.P. Goodney, B.M. Hawkins, C.R. Herman, J.A. Kalish, M.C. Koopmann, 1.A. Laskowski, C. Mena-Hurtado, R. Motaganahalli, V.L. Rowe, A. Schanzer, P.A. Schneider, J.J. Siracuse, M. Venermo, and K. Rosenfield, for the BEST-CLI Investigators?

#### ABSTRACT

Patients with chronic limb-threatening ischemia 6/LTI) require revacularization. The advant full exerce students for Patients with chronic limb-threatening ischemia (CLTI) require revacularization. The achiever for severe, accenter, de-to improve limb perfusion and thereby limit the risk of amptration. It is uncertain greater, for shore on be contend as

to improve limb perfusion and thereby limit the risk of anguzanos. It is unternative stress of anguzanos it

infrainguinal peripheral artery disease in two parallel-cohort trials. Patients who had a single segment of great suphenous win that could be used for surgery were


had a single segment of great suphenous win that could be used for surgery were assigned to cohort 1. Intrinst who needed an abernative bypass conduct were as-signed to cohort 2. The primity outcome was a compared and analyze above limb rein-aution of the state o

event --- which was defined as amputation above the ankle or a major limb reinevent — writen was deviated as another and the second seco - or death from any cause.

2022, at NEJM.org.

article was published on November 7

Article



mia who required an infra-popliceal, with





**BASIL-2** 

### **BEST-CLI**

The NEW ENGLAND JOURNAL of MEDICINE

revascularization (cohort 1), the incidence of a major adverse limb event or death was significantly lower in the surgical group than in the endovascular group. Among the patients who lacked an adequate saphenous vein conduit (cohort 2), the outcomes in the two groups were similar. (Funded by the National Heart, Lung, and Blood Institute; BEST-CLI ClinicalTrials.gov number, NCT02060630.)

Among patients with CLTI who had an adequate great saphenous vein for surgical

median follow-up of 1.6 years. The incidence of adverse events was similar in the

two groups in the two cohorts.

(57,4%) in the endovascular group (hazard ratio, 0.68; 95%) confidence interval [CI], 0.59 to 0.79; Pe0.001). In cohort 2, a primary-outcome event occurred in 83 of 194 patients (42.8%) in the surgical group and in 95 of 199 patients (47.7%) in the endowascular group (hazard ratio, 0.79; 95% Cl, 0.58 to 1.06; P=0.12) after a

In othert 1, after a median follow-up of 2.7 years, a primary-outcome event occurred ooi in 1014/04/14/0211799 In cohort 1, after a median follow-up of 2.7 years, a primary-outcome event occurred to the instrumentation in 302 of 700 patients (42,0%) in the surgical group and in 468 of 711 patients. Group e not measure tonat toning

Anapprover some och set 2012 attist and setting that in a setting of the setting

tion In the BASIL-2 trial, a best endowascular treatment first reva-

In the RASEL-2 Visi, a best endowascular treatment first revacularisation states alondere survival, which was largely driven by forwar duarks in the larer motor Regest that more patients with chronic land-threatening ischarmia who require

I provide discipational version diversion and output of the starting balance in the program. And see starting of the starting balance is a starting of the starting balance is a starting of the starting balance is a st

Actuals they us were Applying for Security Schemistry of the Leg (SAUD), ji as a sequencial of program is indicating the dense of program with a first CUS (seq) Sacdas (seq), and there are a sequence of the security as a sequence of the security of the s

All and a second second

(BASIL-2): an open-label, randomised, multicentre, phase 3

threatening ischaemia who required an infra-popliteal, with or without an additional more proximal infra-inguinal revascularisation procedure to restore limb perfusion

revascularisation strategy for patients with chronic limb

𝕐 🍾 🖲 A vein bypass first versus a best endovascular treatment first

## Who Exactly Was Studied?

#### The NEW ENGLAND JOUENAL of MEDICINE

#### Surgery or Endovascular Therapy for Chronic Limb-Threatening Ischemia

A. Farber, M.T. Menard, M.S. Conte, J.A. Kaufman, R.J. Powell, N.K. Choudhry, T.H. Hamza, S.F. Assmann, \* M.A. Creager, M.J. Czirały, M.D. Dake, M.R. Jaff, D. Reid, F.S. Slami, G. Sopko, C.J. White, M. van Over, M.B. Strong, M.F. Villarreal, M. McKean, E. Azene, A. Azarbal, A. Barleben, D.K. Chew, L.C. Clavijo, Y. Douville, L. Findeiss, N. Garg, W. Gasper, K.A. Giles, P.P. Goodney, B.M. Hawkins, C.R. Herman, J.A. Kalish, M.C. Koopmann, I.A. Laskowski, C. Mena-Hurtado, R. Motaganahalli, V.L. Rowe, A. Schanzer, P.A. Schneider, J.J. Siracuse, M. Venermo, and K. Rosenfield, for the BEST-CLI Investigators?

ABSTRACT

Patients with chronic limb-threatening ischemia (CLTI) require revacularization. The achiever for severe, accenter, de-to improve limb perfusion and thereby limit the risk of amptration. It is uncertain greater, for shore on be contend as to improve limb perfusion and thereby limit the risk of anguzanos. It is unternative stress of anguzanos it

Patients with chronic limb-threatening ischemia (CLTI) require revacularization. The authory fail name, scattere in

In the BASEL2 UTL1 a Dest endowarcular meatment first revascularisation strate diso dress neuronal, which was largely driven by forwar deaths in the level endow: Ggiest that more patients with chronic lineb-threatening ischarenia who require mia who required an infra-popliceal, with

## Analysis of the second tion In the BASIL-2 trial, a best endorascular treatment f

suggest that more

Mithads Byow strass Applysion for Some Ischemist of the Irg (ISAU) 2-bas at some ladel progenicie institutions, plane 1, readmand trial does not all strated margare statistic margare statistic programs and the source of the strategies of the stra proximal info impaired, revarcularization procedure to restore famb po to creacive addres veita hypars (veita hypars) agong) or best endorazondo their first revarcularization procedure through a secure online rander to distribute the second sector of the second sector of the second sector. their first treasculationing procedure through a sector online randomization system. Participants and additional system and additional first system for the system of the In all character pairs or many laws considered and the principle data the distribution of the principle data and t

Stranger Constraints and Stranger Constraints and Stranger Stra


(BASIL-2): an open-label, randomised, multicentre, phase 3

𝕐 🍾 🖲 A vein bypass first versus a best endovascular treatment first revascularisation strategy for patients with chronic limb

threatening ischaemia who required an infra-popliteal, with or without an additional more proximal infra-inguinal revascularisation procedure to restore limb perfusion



presenting mays empirishes and dusts in patients with chronic trace towards with exclusive any reported in mas-populari, with or without an additional more pressinal info-tragonal, reconclusion procedure to restore limb



Article

assigned to constrt 1. Partnus wate needed an accomposite of a major adverse limb the supplement event --- which was defined as amputation above the ankle or a major limb reintervention (a new bypass graft or graft revision, thrombectomy, or thrombedysis) - or death from any cause.

infrainguinal peripheral artery disease in two parallel-cohort trials. Patients who had a single segment of great asphenous win that could be used for surgery were assigned to cohort 1. Patients who needed an alternative bypast conduct were as-the SESTCUTION segments and the support of the support had a single segment of great saphenous win that could be used for surgery were 2022, at NEJM.org.

Des. Farber and Menand contributed equalviticle was published on November 7

In othert 1, after a median follow-up of 2.7 years, a primary-outcome event occurred ooi in 1014/04/14/0211799 In cohert 1, after a median toflow-up of 2.7 years, a primary-outcome event occurred to a HEARTHAN 2019 In 302 of 700 patients (42,5%) in the surgical group and in 408 of 711 patients. Groupe 6 303 Manufacture Manufactures (57.4%) in the endowascular group (hazard ratio, 0.68; 95%) confidence interval

[CI], 0.59 to 0.79; Pe0.001). In cohort 2, a primary-outcome event occurred in 83 of 194 patients (42.8%) in the surgical group and in 95 of 199 patients (47.7%) in

The NEW ENGLAND JOURNAL of MEDICINE

**BEST-CLI** 

two groups in the two cohorts. Among patients with CLTI who had an adequate great saphenous vein for surgical

median follow-up of 1.6 years. The incidence of adverse events was similar in the

### the endowascular group (hazard ratio, 0.79; 95% Cl, 0.58 to 1.06; P=0.12) after a

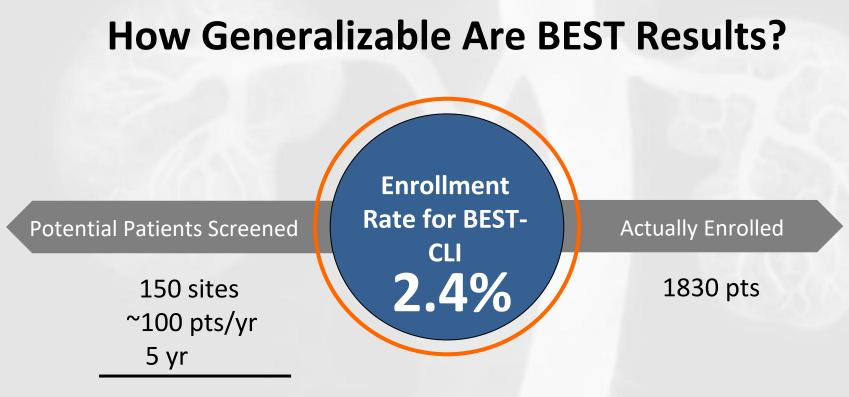
THE LANCET







revascularization (cohort 1), the incidence of a major adverse limb event or death was significantly lower in the surgical group than in the endovascular group. Among the patients who lacked an adequate saphenous vein conduit (cohort 2), the outcomes in the two groups were similar. (Funded by the National Heart, Lung, and Blood Institute; BEST-CLI ClinicalTrials.gov number, NCT02060630.)



75,000 patients

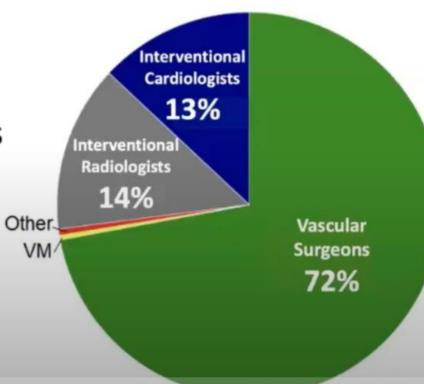
## **BEST-CLI Investigators by Specialty**



## 1,096 Investigators

- 786 Vascular Surgeons
- 145 Interventional Cardiologists
- 156 Interventional Radiologists
  - 4 Vascular Medicine
  - 5 Other

0S



- International, prospective, randomized trial of CLTI patients with infrainguinal PAD
- Patients enrolled if 2 operators (1 with expertise in bypass / 1 with expertise in endovascular therapy) both agreed patient could be equally treated by either modality
- 1:1 randomization between surgical bypass and any available endovascular therapy

# **BEST - CLI**

#### The NEW ENGLAND JOURNAL of MEDICINE

#### ORIGINAL ARTICLE

#### Surgery or Endovascular Therapy for Chronic Limb-Threatening Ischemia

A. Farber, M. T. Merard, M.S. Conte, J.A. Kaufman, R.J. Powell, N.K. Choudhy, T.H. Hamza, S.F. Kasmann, \* M.A. Creager, M.J. Cariak, M.D. Dake, M.R. Jaff, D. Reid, F.S. Siami, G. Sopko, C.J. White, M. van Over, M.B. Strong, M.F. Villarask, M. McKan, E. Azene, A. Azavala, A. Barlehen, D.K. Chew, L.C. Clavijo, Y. Douville, L. Findets, N. Grag, W. Gasper, K.A. Giles, P.P. Goodney, B.M. Hawkins, C.R. Herman, J.A. Kalish, M.C. Koopmann, I.A. Laskowski, C. Mena-Hurako, R. Motagannalhi, Y.L. Rowe, A. Schamzer, P.A. Schmeider, J.J. Sracuse, M. Venermo, and K. Rosenfield, For the BEST-Cull investigators)

#### ABSTRACT

#### BACKGROUND

Patients with chronic limb-threatening ischemia (GLTI) require revascularization to improve limb perfusion and thereby limit the risk of amputation. It is uncertain whether an initial strategy of endowscular therapy or surgical revascularization for CLTI is superior for improving limb outcomes.

School of Medicine, Department of Sur-

2022, at NEJM.org.

#### METHODS

gery, 85 E. Concord St., 3rd Fl., Rm. 3000 In this international, randomized trial, we enrolled 1830 patients with CLTI and ton, MA 02118 infrainguinal peripheral artery disease in two parallel-cohort trials. Patients who had a single segment of great saphenous vein that could be used for surgery were assigned to cohort 1. Patients who needed an alternative bypass conduit were as-†The BEST-CLI Investigators are listed in the Supplementary Appendix, available signed to cohort 2. The primary outcome was a composite of a major adverse limb at NEIM ore event --- which was defined as amputation above the ankle or a major limb rein-Drs. Farber and Menard contributed equal tervention (a new bypass graft or graft revision, thrombectomy, or thrombolysis) v to this article. - or death from any cause. This article was published on November 7

#### RESULTS

In cohort 1, after a median follow-up of 2.7 years, a primary-outcome event occurred too 10.1063/0741040-201999 in 3020 of 709 puttients (42.6%) in the surgical group and in 408 of 711 patients. <sup>Compute</sup> 0.2022 Mountuents Mutar Having (57.4%) in the endouscular group (hazard ratio, 0.068, 95% confidence interval (51, 0.590 to 0.79, Pc00.01). In cohort 2, a primary-outcome event occurred in 83 of 194 patients (42.8%) in the surgical group and in 95 of 199 patients (47.7%) in the endouscular group (hazard ratio, 0.79; 95% C, 10.580 to 10.6; P-0.12), after a median follow-up of 1.6 years. The incidence of adverse events was similar in the two groups in the two cohorts.

#### CONCLUSIONS

Among partients with CLT who had an adequate great saphenous win for surgical reascularization (cohort 1), the incidence of a major advense limb event of each was significantly lower in the surgical group than in the endowascular group-Among the patients who lacked an adequate saphenous vein conduit (cohort 2), the outcomes in the two groups were similar. (Funded by the National Heart, Lung, and Blood Institute, BEST-CLI ClinalTrials.gov annues, NCT02060630)

### **Two cohorts studied**

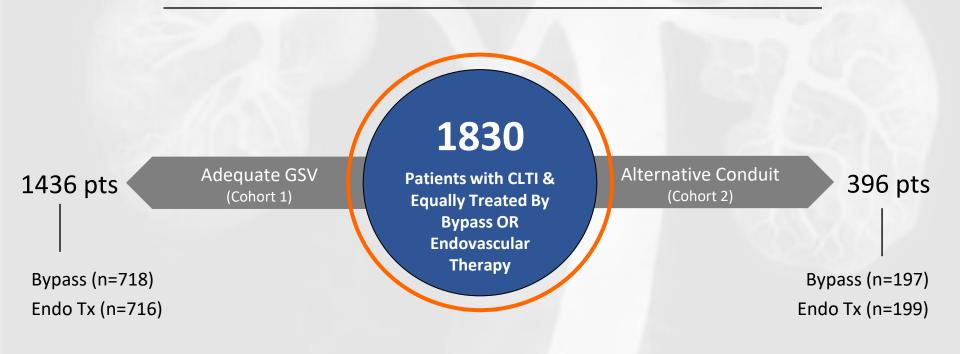
- Adequate GSV
- Alternative conduit

### Follow-up q6mo up to 7 years

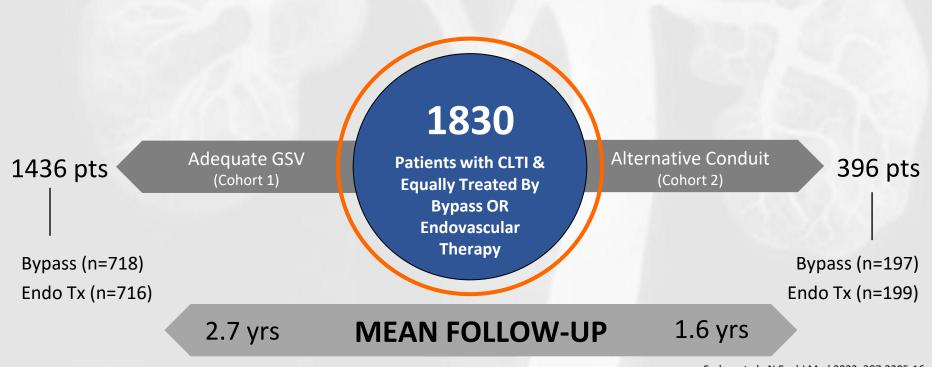
## Primary endpoint – MALE and death

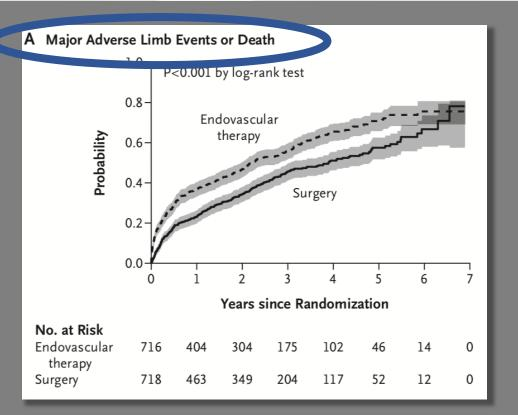
- MALE- Major Adverse Limb Event
  - Major amputation
  - Bypass revision
  - Thrombectomy
  - Thrombolysis
  - New Bypass?

## **Patients Treated in BEST-CLI**

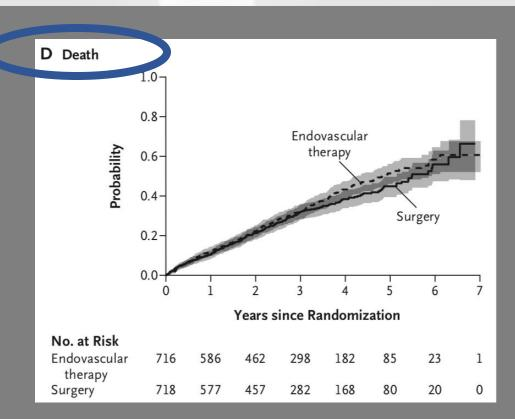


## **Patients Treated in BEST-CLI**

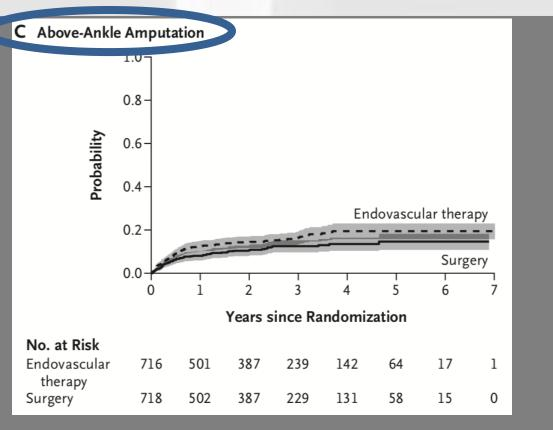




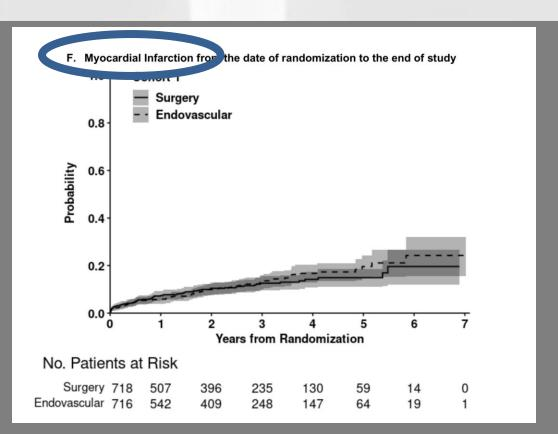
No difference in mortality



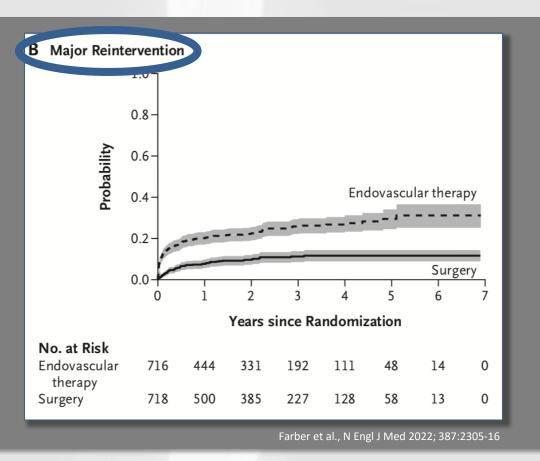
### No difference in amputation

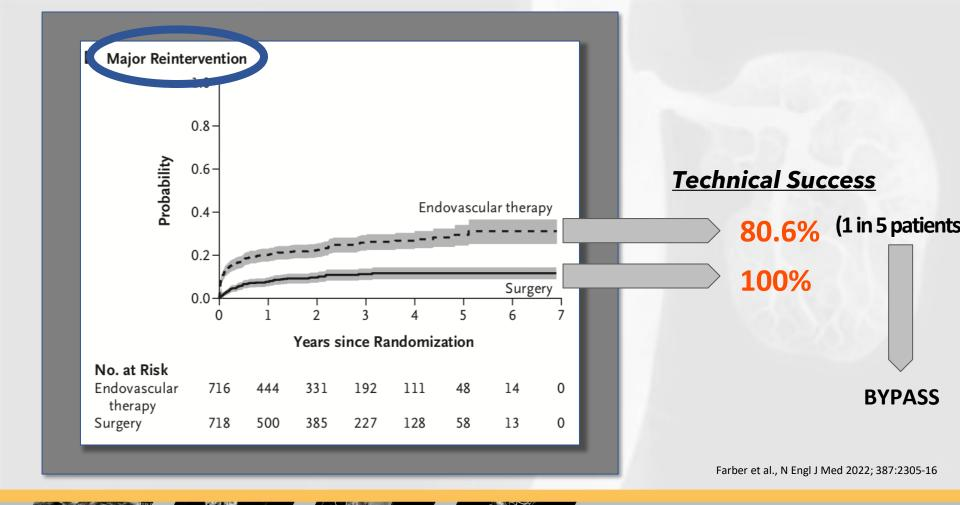


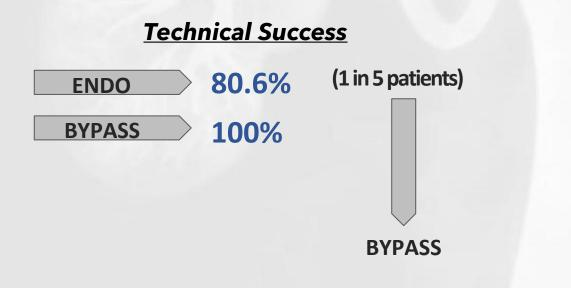
No difference in rate of MI



Difference in primary endpoint driven by <u>increased major</u> <u>reintervention</u>








**Conclusions?** 


Bypass after a failed endovascular attempt is a MALE?



## **Conclusions?**

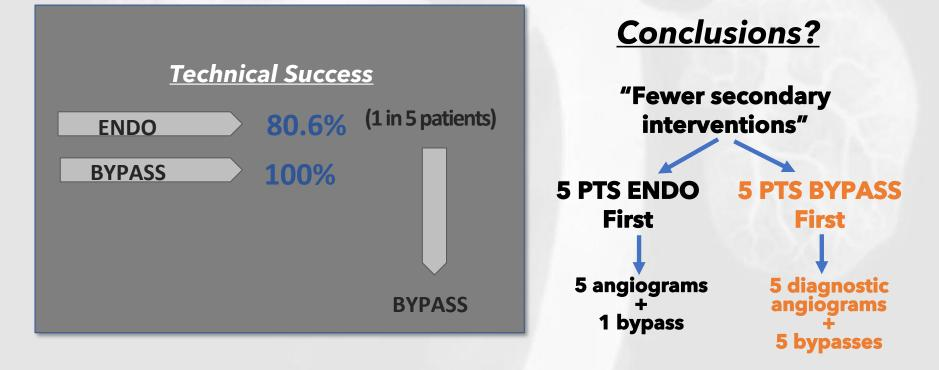
## Bypass in the endovascular arm = MALE

## Bypass in the surgery arm = primary therapy



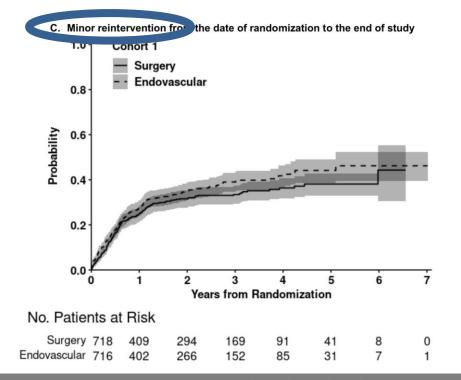
## **Conclusions?**

1 in 5 patients needed bypass in the endo arm, so EVERYONE should have bypass?





No difference in minor reinterventions



## BASIL - 2

Articles

 A vein bypass first versus a best endovascular treatment first revascularisation strategy for patients with chronic limb threatening ischaemia who required an infra-popliteal, with or without an additional more proximal infra-inguinal revascularisation procedure to restore limb perfusion (BASIL-2): an open-label, randomised, multicentre, phase 3 trial

2 Andrew W Bindbury, Catherine A Mosdaw, Matthew Popplewell, Lewis Mencham, Ganth R Batz, Lisa Kelly, Ian Chetter, Athunsiasi Diamantog And Ganesbaru, Jack Hell Simoni-Holds, Kim Hundin, Filogh Jierrett, Sourcene Lodyne, Jones Malemark, Jair Vinta Simita Print, 5 Towayer Ris Athunesis: Sources Simoni, Ganes Simo, Hundin, Ganesbaru, Seguer, Jonathan Jones, nobbild of Hull No.12. Interestigation

sources are vision. Endograved Termsk Imbehavetening inclustrum is in the serveret manifestation of perpheral attendi disease and statistication perpetent with identication into attendition in the serverent manifestation of terphyleral attendi disease and statistication. The serveret main inclusion is patient with a best endowscular transment first reascularisation strategin terms of statistication. The serveret main is a server to be a server to be

transpin temperatures of the second temperature of the second tempera

Seeparg 24 04 10 tokes population. Safety was assessed by monitoring serious adverse events up to 30-days after first revascularisation. T Department #Ladabag ConstantIO\_UNEWENT

measurements with the second second

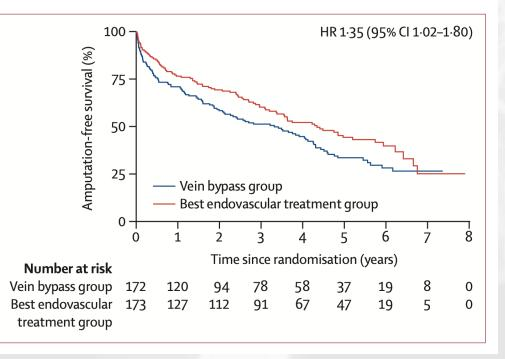
1) Ensuring instances based interpretation. In the BASIL-2 trial, a best endowascular treatment first revascularisation strategy was associated with a monory of was, twice interpretation. In the BASIL-2 trial, a best endowascular treatment first revascularisation strategy was associated with a monory of was, twice interpretation. These data suggest that more pratients with chronic limb chroatening is chosen is who equival an infra-populated, with a strategy and a strategy associated with a strategy associated with a monory of the strategy associated with a mono

w the lancet corn. Val 401 May 27, 2023

- Randomized trial of 345 pts with CLTI and requiring infra-popliteal intervention
- Randomized to best endovascular tx or vein bypass
- Primary endpoint amputation–free survival
- Median follow-up 40 months

Summary

## **Amputation-Free Survival**



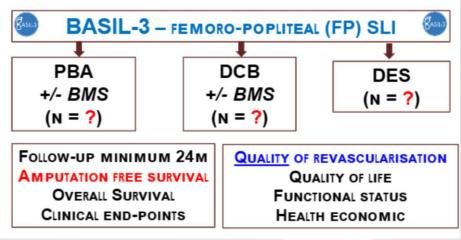
# **BASIL TRIAL**

 Randomized trial, published in 2005, found that endovascular therapy equaled the results with surgery based on amputation-free survival at 6 months. Endovascular therapy was a less morbid procedure with equivalent quality of life outcomes and was significantly less costly than surgery.



# BASIL-3?







### Surgery

- Byass & endarterectomy
  - Femoral, popliteal, tibial, pedal exposures

**CLTI** 

Treatment

**Strategies** 

Facile use of vein, PTFE, cryopreserved conduits

### Endovascular

US-guided access (femoral, popliteal, pedal)

Contrast & CO2 angiography

- Angioplasty, stent deployment, proficiency with multiple atherectomy devices, and balloon lithoplasty
- CTO crossing skills
- Embolization management
- Deep venous arterialization



OPTIMAL MANAGEMENT OF CLI REQUIRES BOTH SURGICAL AND ENDOVASCULAR SKILL SETS

AVAILABLE DATA DO NOT ESTABLISH SUPERIORITY OF SURGICAL VS ENDOVASCULAR APPROACH EACH OPERATORS' ALGORITHM SHOULD BE DERIVED FROM HONEST ASSESSMENT OF SKILL SETS